Lateral Spring Plungers • with spring steel sheet EH 22160.



Product Description

The lateral spring plunger with spring steel sheet guarantees a simple and secure positioning of workpieces or components at stops or fixture plates, e.g. in board mounting or before the clamping process in the jig and fixture construction.

The double-sided version allows for serial clamping. Below h₁ is resulting a down hold effect.

Material

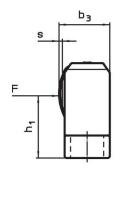
Spring element

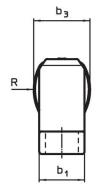
· Stainless steel

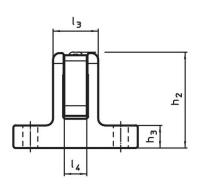
Body

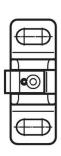
· Steel, black

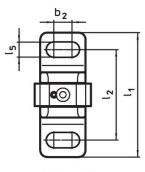
Drawing











picture 1

picture 2

Order information

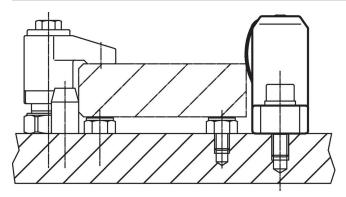
Dimensions													For screw	Spring		I	Art. No.
I₁ ±1	l ₂	l ₃	I ₄	I ₅	b ₁ ±0.5	b ₂	b ₃ ~	h ₁	h ₂ ±1	h ₃	R	s		load F	max.		
														max. 1)			
														~			
[mm]												[mm]	[mm]	[N]	[°C]	[g]	
one-sided – picture 1																	
55	40	20	10	6.6	20	8	22.5	28.5	43.0	10	22.5	1.5	M 6	55	250	127	22160.0006
72	50	23	12	13.5	25	6	29.0	40.5	61.5	15	32.8	1.5	M12	170	250	251	22160.0012
double-sided – picture 2																	
55	40	20	10	6.6	20	8	25.0	28.5	42.5	10	22.5	1.5	M 6	55	250	128	22160.0206
72	50	23	12	13.5	25	6	33.5	40.5	61.5	15	32.8	1.5	M12	170	250	256	22160.0212

¹⁾ statistical average value



Halder, Inc. www.halderusa.com

Application example



Compliance

RoHS compliant

Compliant according to Directive 2011/65/EU and Directive 2015/863.

Does not contain SVHC substances

No SVHC substances with more than 0.1% w/w contained - SVHC list [REACH] as of 23.01.2024.

Does not contain Proposition 65 substances

No Proposition 65 substances included. https://www.P65Warnings.ca.gov/

Free from Conflict Minerals

This product does not contain any substances designated as "conflict minerals" such as tantalum, tin, gold or tungsten from the Democratic Republic of Congo or adjacent countries.



Halder, Inc.

www.halderusa.com Page 2 of 2

Published on: 4.2.2024