# **Locating Pins •** DIN 6321

22630.0049



# **Product Description**

Cylindric locating pins (DIN 6321, form B) for locating workpieces in toleranced holes and also to be used as stops and feet.

Flattened locating pin (DIN 6321, form C) used to overcome differences in tolerances, between holes or to position an element in one direction only.

The bearing surface of the seating pin has no centre (picture 1). A centre is permitted for the seating pins (picture 2 and 3) according to DIN 6321.

#### Material

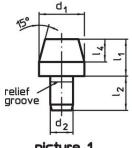
· Tool steel, hardened, ground

#### More information

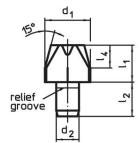
# **Further products**

- · Locating Pins, with bore hole similar to DIN 6321
- Locating Pins, with ball end

# **Drawing**

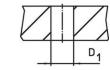






picture 2





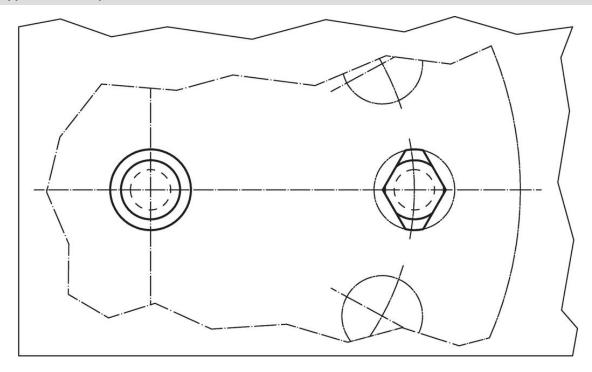
# **Order information**

Dimensions						Location hole	I	Art. No.
d₁	l <sub>1</sub>	b	$d_2$	l <sub>2</sub>	I <sub>4</sub>	D <sub>1</sub>	_	
g6			n6			H7		
[mm]						[mm]	[9]	
locating pin, flattened, DIN 6321, form C – picture 2								
16	22	3.5	8	12	8	8	26	22630.0049

Halder, Inc.

www.halderusa.com

# **Application example**



# Compliance

#### **RoHS** compliant

Compliant according to Directive 2011/65/EU and Directive 2015/863.

# **Does not contain SVHC substances**

No SVHC substances with more than 0.1% w/w contained - SVHC list [REACH] as of 23.01.2024.

Halder, Inc.

# Does not contain Proposition 65 substances

No Proposition 65 substances included. https://www.P65Warnings.ca.gov/

# **Free from Conflict Minerals**

This product does not contain any substances designated as "conflict minerals" such as tantalum, tin, gold or tungsten from the Democratic Republic of Congo or adjacent countries.



www.halderusa.com Page 2 of 2

Published on: 4.2.2024