Spring Plungers • long version 22070.0634



Product Description

To be used for ejecting, as a detent, for applying pressure or as a shock element.

Material

Pin

• Steel, case-hardened, black

Body

· Heat-treated steel, tempered, blackened

Spring

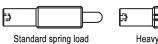
Stainless steel

Assembly

Spring plungers can be mounted and removed by means of the slot or internal hexagon. Please use a special assembly tool for mounting with a slot (pin side).

Characteristic

Standard spring load: no marking





More information

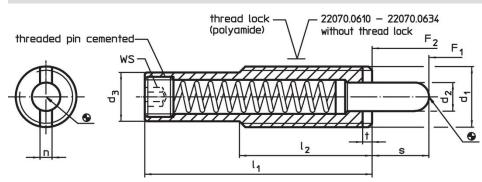
Notes

Special types on request. Spring plungers are specially tested for spring range and forces.

References

Thread lock: polyamide all-arround coating (for details please refer to the technical appendix).

Drawing



Order information

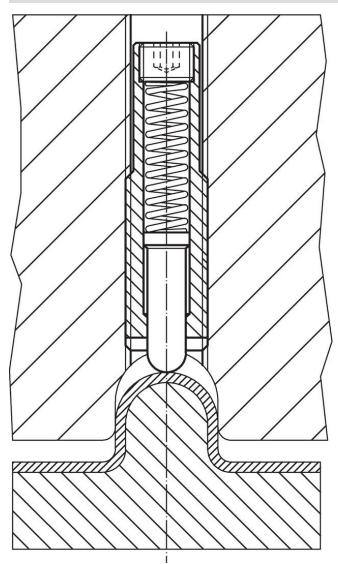
Dimensions						Stroke	ws	Sprir	ıg load ¹⁾	ß	Ĩ	Art. No.	
d ₁	d ₂	d ₃	I ₁	l ₂	n	t	S		F₁ ~	F ₂	max.		
[mm]						[mm]	[mm]		[N]	[°C]	[9]		
body from heat treated steel, standard spring load, without locking													
M22	9	19	226	50	3.5	4	41	8	76	208	250	358	22070.0634

1) statistical average value

Accessories

		I	Art. No.							
	d ₁	b	d	I	-					
			[g]							
Assembly Tool for mounting via slot (pin sided)										
	M22	100	19.0	100	245	22070.0836				

Application example



Compliance

RoHS compliant

Compliant according to Directive 2011/65/EU and Directive 2015/863.

Does not contain SVHC substances

No SVHC substances with more than 0.1% w/w contained - SVHC list [REACH] as of 23.01.2024.

Does not contain Proposition 65 substances

No Proposition 65 substances included. https://www.P65Warnings.ca.gov/

Free from Conflict Minerals

This product does not contain any substances designated as "conflict minerals" such as tantalum, tin, gold or tungsten from the Democratic Republic of Congo or adjacent countries.