Taper Clamping Units EH 23250.



Product Description

Taper clamping units are particularly suitable for horizontal and vertical multiple clampings. The taper clamps are compact in build and therefore enable clamping without geometric interference.

Material

Body

Tool steel, hardened, bright

Screw

· Heat-treated steel, tempered, quality 12.9

Spring

- Spring steel wire
- NBR (O-Ring)

Clamping jaws

• Tool steel, hardened, blackened and ground

Assembly

Can be mounted in a threaded hole or with T-nuts for horizontal or vertical multiple clamping.

Operation

Inserting the socket head screw moves the two clamping chucks outwards and presses the workpieces against a stop. Using the double taper, an additional vertical clamping force will be achieved. Stroke of taper clamping units with M 5 = ± 0.5 , M 8 = ± 0.5 , M 12 = ± 1 and M 16 = ± 1.5 . Can be mounted in a threaded hole or with T-nuts for horizontal or vertical multiple clamping.

More information

References

For further taper clamping units, refer to section "Multiple Clamping Systems"

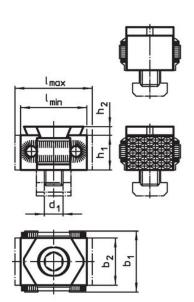
Accessories

T-nuts EH 23010. have to be purchased separately.

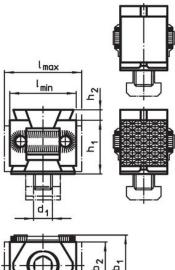
Further products

- Nuts for T-Slots, DIN 508
- Coverings, for taper clamping units
- Taper Clamping Units, plain / ribbed, M8
- Taper Clamping Units, plain / ribbed, M12
- Taper Clamping Units, with screw fastened thread, M12

Drawing

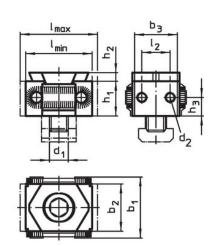


picture 1





picture 2



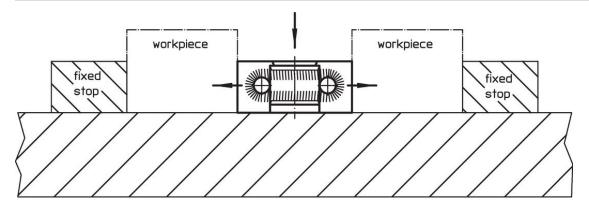
picture 3

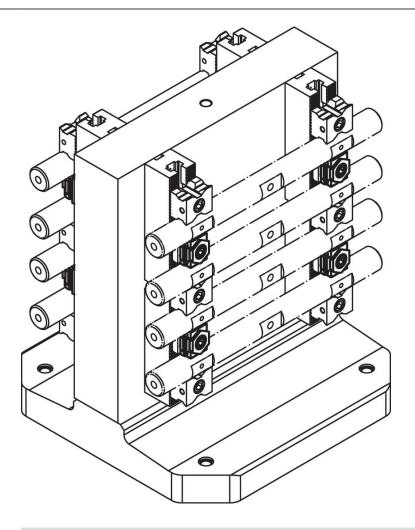
Order information

Dimensions										Clamping force	Tightening torque	I	Art. No.
d ₁	1	I ₂	b ₁	b ₂	b ₃	d ₂	h ₁	h ₂	h ₃	max.	max.		
				[mm]					I.	[kN]	[Nm]	[g]	
single tap	per, ribbed clampir	ng jaw, t	wo-side	d – pictu	re 1								
M 8	27 – 31	-	29	21	-	_	15	2.5	-	20	43	72	23250.0008
M12	42 – 49	-	41	30	-	-	22	4.0	-	30	85	233	23250.0012
M16	57 – 65	-	56	42	-	_	29	5.0	-	50	210	581	23250.0016
single tap	per, flat clamping j	aw, two-	sided –	picture '	1								
M 5	20 – 25	-	22	15	-	_	11	4.2	_	7	10	30	23250.0065 ¹⁾
M 8	27 – 31	-	29	21	-	_	15	2.5	_	20	43	73	23250.0048
M12	42 – 49	-	41	30	-	_	22	4.0	_	30	85	234	23250.0052
M16	57 – 64	-	56	42	-	_	29	5.0	_	50	210	577	23250.0056
double ta	aper, ribbed clampi	ng jaw,	two-side	ed – pict	ure 2								
M12	42 – 49	-	41	30	-	-	36	5.0	-	50	85	350	23250.0112
M16	58 – 66	-	56	42	-	_	50	5.0	_	80	210	906	23250.0116
double ta	per, flat clamping	jaw, two	-sided -	- picture	2								
M12	41 – 48	-	41	30	-	-	36	5.0	-	50	85	343	23250.0142
M16	58 – 66	-	56	42	-	_	50	5.0	_	80	210	895	23250.0146
single tap	per, clamping jaw v	with scre	ew-faste	ned thre	ad, two-	sided –	picture	3					
M 8	33 – 37	12	29	21	-	M5	15	2.5	7.5	20	43	84	23250.0158
M12	46 – 53	18	41	30	28	M5	22	4.0	11.0	30	85	247	23250.0162
M16	61 – 70	26	56	42	40	M5	29	5.0	14.5	50	210	618	23250.0166

¹⁾ Taper surfaces not ground, spring: O-ring (NBR)

Application example





Compliance

RoHS compliant

Compliant according to Directive 2011/65/EU and Directive 2015/863.

Does not contain SVHC substances

No SVHC substances with more than 0.1% w/w contained - SVHC list [REACH] as of 23.01.2024.

Does not contain Proposition 65 substances

No Proposition 65 substances included. https://www.P65Warnings.ca.gov/

Free from Conflict Minerals

This product does not contain any substances designated as "conflict minerals" such as tantalum, tin, gold or tungsten from the Democratic Republic of Congo or adjacent countries.