# Locating Pins • with ball end 22630.0630



# **Product Description**

Ball ended locating pins facilitate easy inserting and removing avoiding clamping inclination.

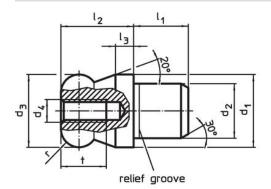
#### **Material**

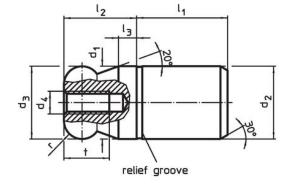
• Tool steel, hardened, blackened and ground

### More information

- **Further products**
- Locating Pins, DIN 6321Locating Pins, with bore hole similar to DIN 6321

# Drawing



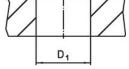




picture 1

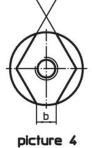


picture 2





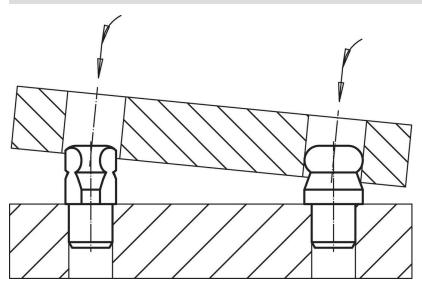
picture 3



## **Order information**

Dimensions										Location hole	Ĩ	Art. No.	
d₁ g6	d₂ n6	<b>d</b> <sub>3</sub> -0.01 -0.05	d₄	l,	l <sub>2</sub>	l <sub>3</sub>	t	r	b	D₁ H7	-		
[mm]										[mm]	[g]		
with ball er	with ball end flattened, not stepped – picture 4, Tool steel												
30	30	30	M6	30	30	8	12	8	8.8	30	270	22630.0630	

# **Application example**



# Compliance

#### **RoHS compliant**

Compliant according to Directive 2011/65/EU and Directive 2015/863.

#### Does not contain SVHC substances

No SVHC substances with more than 0.1% w/w contained - SVHC list [REACH] as of 23.01.2024.

#### Does not contain Proposition 65 substances

No Proposition 65 substances included. https://www.P65Warnings.ca.gov/

### Free from Conflict Minerals

This product does not contain any substances designated as "conflict minerals" such as tantalum, tin, gold or tungsten from the Democratic Republic of Congo or adjacent countries.