Support Legs 22593.0110



Product Description

The support legs are universally usable as adjustable legs. The plate is screwed to the threaded pin and nut by a stainless steel fastening screw, and is also glued.

Material

Grub Screw

 Steel, zinc-plated by galvanization, passivated

Lock nut

 Steel, zinc-coated by galvanisation, passivated, ISO 4032

Pad

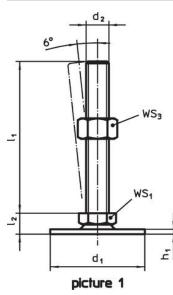
• Steel, zinc-plated by galvanization, passivated

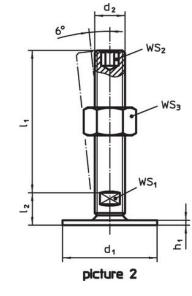
More information

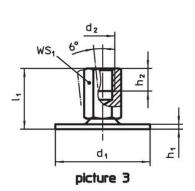
Further products

· Support Legs, protected against slipping

Drawing







Order information

Dimensions					WS ₁	WS ₃	-	Art. No.
d1	d ₂	I ₁	h ₁	I ₂			-	
		[mm]			[mm]	[mm]	[g]	
with screw – picture 1, Steel								
50	M12	125	2.5	11	17	18	150	22593.0110

Compliance

RoHS compliant

Contains lead - compliant according to exceptions 6a / 6b / 6c.

Contains SVHC substances >0,1% w/w Contains lead - SVHC list [REACH] as of 23.01.2024.

Contains Proposition 65 substances

Lead can cause cancer and reproductive harm from exposure https://www.P65Warnings.ca.gov/

Free from Conflict Minerals

This product does not contain any substances designated as "conflict minerals" such as tantalum, tin, gold or tungsten from the Democratic Republic of Congo or adjacent countries.