Spring Plungers · long 22070.0412



Product Description

To be used for ejecting, as a detent, for applying pressure or as a shock element.

Material

Pin

• Steel, case-hardened, black

Body

· Free cutting steel, blackened

Spring

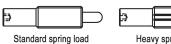
Stainless steel

Assembly

Spring plungers can be mounted and removed by means of the slot or internal hexagon. Please use a special assembly tool for mounting with a slot (pin side).

Characteristic

Standard spring load: no marking





More information

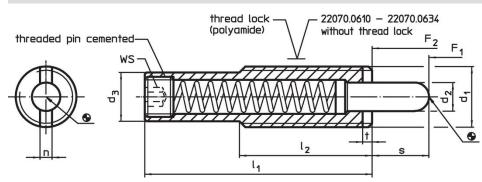
Notes

Special types on request. Spring plungers are specially tested for spring range and forces.

References

Thread lock: polyamide all-arround coating (for details please refer to the technical appendix).

Drawing



Order information

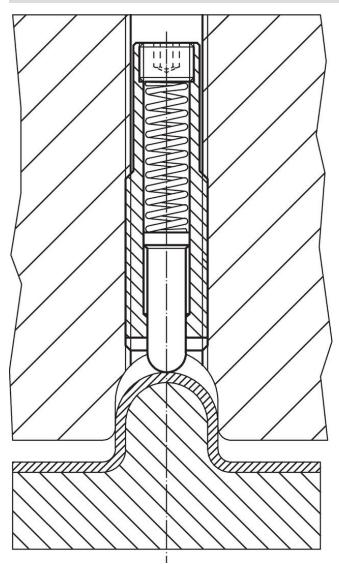
Dimensions							Stroke s	WS Spring load ¹⁾		1 ¹⁾			Ĩ	Art. No.
d ₁	d ₂	d ₃	I ₁	l ₂	n	t	3		F ₁ F ₂ ~ ~	r	min.	max.		
[mm]							[mm]	[mm]	[N]		[°C]]	[g]	
body from free cutting steel, standard spring load, with thread lock														
M12	5.5	9.5	43	35	2.7	2	10	4	4 18		-30	90	22	22070.0412

1) statistical average value

Accessories

		Ĭ	Art. No.			
	d ₁	b	d	I	-	
		[g]				
Assembly Tool for moun	ting via slot (pin sided)					
	M12	80	9.5	75	88	22070.0832

Application example





Compliance

RoHS compliant

Contains lead - compliant according to exceptions 6a / 6b / 6c.

Contains SVHC substances >0,1% w/w Contains lead - SVHC list [REACH] as of 23.01.2024.

Contains Proposition 65 substances

Lead can cause cancer and reproductive harm from exposure https://www.P65Warnings.ca.gov/

Free from Conflict Minerals

This product does not contain any substances designated as "conflict minerals" such as tantalum, tin, gold or tungsten from the Democratic Republic of Congo or adjacent countries.